ORIGINAL

Prevalence of adverse drug effects of anti-retroviral drugs on hiv-positive patients receiving anti-retroviral treatment in General Hospital Onitsha, Anambra, Nigeria

Prevalencia de los efectos adversos de los medicamentos antirretrovirales en pacientes seropositivos que reciben tratamiento antirretroviral en el Hospital General de Onitsha, Anambra, Nigeria

Emmanuella Chidimma Ofoelo¹, David Chinaecherem Innocent¹, Ifeoma Lucy Ofoelo², Advait Vasavada³, Stanley Chinedu Eneh⁴

1. Department of Public Health, Federal University of Technology Owerri, Imo State, Nigeria 2. Anti-Retroviral Unit, General Hospital Onitsha, Anambra State, Nigeria 3. MP Shah Medical College, Jamnagar, India

4. Department of Community Health, Obafemi Awolowo University, Ile-Ife, Osun State, Nigeria

Corresponding author

David Chinaecherem Innocent E-mail: innocentdc1@gmail.com Accepted: 6 - IV - 2023

Received: 12 - II - 2023

doi: 10.3306/AJHS.2023.38.04.136

Abstract

Background: The wide use and acceptability of antiretroviral treatment has really helped in fighting HIV and keeping infected patients healthy and reducing the risk of further transmission and because of that HIV has become less life threatening. The general objective of this study was to determine the prevalence of adverse drug reactions of antiretroviral drugs on HIV patients receiving care in General Hospital Onitsha.

 $\textbf{\textit{Methods:}} \ A \ descriptive \ cross \ sectional \ study \ was \ adopted \ to \ obtain \ findings \ on \ the \ Prevalence \ of \ Adverse \ Drug \ Reaction \ of \ Antiretroviral$ Drugs on HIV-positive patient in General Hospital Onitsha. A non-probability convenient sampling technique was used to determine a sample size of 310 respondents for the study and data was collected from all of them with the use of a detailed questionnaire. Data was analyzed using the SPSS version 22 and Microsoft excel. Chi-square was used to test association between variables.

Results: From the analysis, it showed that 65.8% of the respondents are female and adults in the age bracket of 29-48 years. 51.9% were married and majority of the respondents (80%) are of the Igbo origin. Also a good number of them (n=200, 64.5%) are using TDF+3TC+DTG. Only 37.1% of the respondents are found to have had an experience of adverse drug reactions in which skin rash, peripheral neuropathy and gastrointestinal problems are prevalent with percentages of 32.2, 23.5 and 22.6 respectively. Conclusion: Adverse drug reactions associated with antiretroviral drugs in General Hospital Onitsha was found not to be prevalent and they occur mostly in people who are in the early years of treatment initiation. This study emphasized the need to monitor at risk and vulnerable patients to know when they have developed an event as a result of treatment. It is highly recommended that intensive and close follow-up of patients, especially for those in their early years of treatment initiation for early detection and quick management of adverse drug reaction.

Keywords: Adverse Drug Effects, HIV, Anti-retroviral Drugs, HIV-Positive Patients, Prevalence.

Resumen

Antecedentes: El amplio uso y la aceptación del tratamiento antirretroviral han ayudado realmente a luchar contra el VIH y a mantener sanos a los pacientes infectados y a reducir el riesgo de nuevas transmisiones, por lo que el VIH se ha convertido en una amenaza para la vida. El objetivo general de este estudio fue determinar la prevalencia de las reacciones adversas a los medicamentos antirretrovirales en los pacientes con VIH que reciben atención en el Hospital General de Onitsha.

Métodos: Se adoptó un estudio transversal descriptivo para obtener resultados sobre la Prevalencia de Reacciones Adversas a los Medicamentos Antirretrovirales en pacientes VIH positivos en el Hospital General de Onitsha. Se utilizó una técnica de muestreo conveniente no probabilístico para determinar un tamaño de muestra de 310 encuestados para el estudio y se recogieron datos de todos ellos con el uso de un cuestionario detallado. Los datos se analizaron con el SPSS versión 22 y Microsoft Excel. Se utilizó el chi-cuadrado para probar la asociación entre las variables.

Resultados: Del análisis se desprende que el 65,8% de los encuestados son mujeres y adultos en la franja de edad de 29 a 48 años. El 51,9% estaban casados y la mayoría de los encuestados (80%) son de origen igbo. Además, un buen número de ellos (n=200, 64,5%) utiliza TDF+3TC+DTG. Sólo el 37,1% de los encuestados ha experimentado reacciones adversas al fármaco, en las que prevalecen las erupciones cutáneas, la neuropatía periférica y los problemas gastrointestinales, con porcentajes de 32,2, 23,5 y 22,6 respectivamente. Conclusión: Se encontró que las reacciones adversas a los medicamentos antirretrovirales en el Hospital General de Onitsha no son prevalentes y ocurren principalmente en las personas que están en los primeros años de la iniciación del tratamiento. Este estudio enfatiza la necesidad de monitorizar a los pacientes de riesgo y vulnerables para saber cuándo han desarrollado un evento como resultado del tratamiento. Se recomienda encarecidamente realizar un seguimiento intensivo y estrecho de los pacientes, especialmente de los que se encuentran en los primeros años de inicio del tratamiento, para la detección precoz y el manejo rápido de las reacciones adversas a los medicamentos.

Palabras clave: Efectos adversos de los medicamentos, VIH, medicamentos antirretrovirales, pacientes seropositivos, prevalencia.

Introduction

Anti-retroviral treatment is the most effective tool in helping fight the Human Immunodeficiency Virus (HIV) by keeping infected patients healthy and reducing the risk of further transmission. As countries implement the 2017 World Health Organization (WHO) treatment guidelines, which require all people living with HIV to be on long-term treatment¹, It is proven that effective treatment results in a decrease in viral load, a boost in the number of CD4 counts, and clinical improvement of the HIV-infected patient². Therefore, ARV drugs have brought highly significant hope to people living with HIV as millions of eligible HIV-infected patients have access to lifeprolonging ARV drugs, which has led to a reasonable decrease in HIV-related morbidity and mortality3. As a result, HIV has gone from a life-threatening to a chronic condition as a result of the wide use and accessibility of anti-retroviral treatment (ART) among HIV patients⁴. It is estimated that out of the 35.3 million people living with HIV worldwide, only 10.6 million were receiving ART in 2012, with nearly 6.6 million HIV/AIDS related deaths worldwide having been prevented using ART⁵. According to6, the sub-Saharan African region is most affected by HIV; more than 67% of the people were infected with HIV, and 72% of the patients have died since 2008 due to Acquired Immune Deficiency Syndrome (AIDS)7. At the same time⁶, reports indicated that approximately 36.7 million people were living with HIV/AIDS, with only 18.2 million receiving anti-retroviral treatment globally.

In 2004, Nigeria received over 400 million dollars in funding to scale up ART —a funding that was partly implemented by Family Health International under the Global HIV/AIDS Initiative Nigeria (GHAIN) project—and this resulted in the influx of ART into the country at an increased level³. The establishment of eligibility is attained using clinical staging and CD4 count (Stage I or II with a CD4 count less than 350 or stage IV irrespective of CD4 counts for adults; CD4 less than 25% for children less than 11 months and CD4 less than 20% for children between the ages of 12-35 months) as a criteria regarding Nigerian national guidelines⁸.

Despite these gains, adverse reactions to these medicines remain a highly significant public health concern, which stands to contradict the effectiveness of anti-retroviral treatment². Adverse drug reactions are a critical component of HIV/AIDS care and treatment as they should be evaluated for the prevalence and pathogenesis of ADRs to inform clinical management⁹. The occurrence of ADRs may negatively affect the quality of life of patients as well as adherence to the treatment, and the spectrum of ADRs is wide and varied, making it difficult to identify the principal cause¹⁰. ADRs are highly significant in the effort to diminish toxicities that are most likely to increase the prevalence of chronic diseases of ageing in the HIV-positive population⁴. A better understanding of the ADRs

of ARV drugs among HIV patients could help specialists to optimize therapy and also improve the care given to HIV-positive patients⁹.

Adverse drug reactions are the most common reason for poor adherence to ART3. Non-adherence to antiretroviral treatment regimens remains common, leading to considerable deterioration of the disease and enhanced HC expenditure¹¹. Noncompliance is also thought to increase viral load, drug resistance, and treatment failure¹². Chronic use of ARV drugs, multiple pills taken at once, exclusion from society and being lonely due to stigma and discrimination, and treatment failure are the major problems associated with highly active anti-retroviral treatment¹³. Adverse drug reactions (ADRs) are regarded as the most prevailing cause of mortality among people living with HIV/AIDS as they are significantly involved in treatment interruptions, regimen changes, treatment failure, and non-adherence among patients on ART13. ADRs are brought about by many factors, including stockout of drugs, poor health service quality, and treatment interruptions, which limit the treatment options, increase the cost of treatment programs, and might increase resistant viruses to the point of being transmissible if left untreated14. ADRs are not exactly life-threatening but can impact negatively on the quality of life as it impairs the patients' willingness to adhere to their regimen and influences the decisions made about health care¹⁵.

The stock out of drugs interrupts the treatment and may contribute to ARV drug resistance. That could urge regimen change to deter ARV drug resistance. The longer a patient is on ART, the less likely they will experience ADRs, possibly as a result of stability in the ARV regimen, coming after many changes and eventually settling on an acceptable regimen¹⁶. Previous research has shown that patients over the age of 38 years have a significantly higher recurrence of ADRs than those under the age of 30 years^{17,3}. Also, gender differentials were also found with females having higher risks of adverse drug effects than males, as females experienced higher abnormal fat distribution and peripheral neuropathy that occurred at a significantly younger age compared to males¹⁶. In a multisite trial in Africa, it was found that tenofovir therapy was associated with a 1.3% rate of significant nephrotoxicity, which was comparable to other regimens, thereby showing no significant toxicity difference between tenofovir and other regimens³. This raises a sentinel sign that perhaps drug response to TDF in this setting is not in conformity with the results from other studies where the drug profile of TDF has been superior over AZT and d4T.

The problematic occurrence of widespread underreporting of ADRs and the importance of addressing shortcomings effectively in pharmacovigilance activities in the public healthcare setting need to be appropriately addressed 18. Furthermore, knowledge regarding antiretroviral (ARV) toxicity in developing countries is limited. These toxicities

can result in unknown long-term effects and compromise patient confidence and adherence¹⁹. Poor adherence, particularly at levels lower than 95%, has a negative impact on HIV outcome²⁰. Over the years, some adverse drug reactions have been observed in every course of anti-retroviral therapy⁷. The occurrence of adverse drug reactions negatively affects the quality of life of patients as well as adherence to the treatment, and the spectrum of adverse events is wide and varied, thereby making it difficult to identify the principal cause sometimes¹⁰. Different types of anti-retroviral adverse drug reactions occur commonly among patients. Because the ADRs vary in their severity, a common cause of ADR is therefore poor adherence. Also, monitoring safety and toxicity related to ART remains a challenge facing the public health sector. Spontaneous reporting of ADRs is a very inefficient system for detecting drug-related conditions, leading to an underestimation of the burden due to adverse drug reactions. Structured surveillance tracks HIV positive patients who are on ART to assess drug-related morbidity and mortality over time. The objective of this study was to determine the prevalence of adverse drug effects of anti-retroviral drugs on HIV-positive

Methods

Design

A descriptive cross-sectional design was adopted in the study on the prevalence of adverse drug effects of antiretroviral drugs on HIV-positive patients who are receiving anti-retroviral treatment in General Hospital Onitsha.

Study Setting

This study was carried out at General Hospital Onitsha, Onitsha South Local Government Area, Anambra State. General Hospital Onitsha is a government-owned tertiary healthcare facility located in the cosmopolitan city of Onitsha in the southeastern zone of Nigeria. It has several departments, just like every other government hospital. Services at the ART unit are provided by a group of competent health and non-health professionals. The unit provides comprehensive HIV-related services such as voluntary counselling and testing (VCT), provider-initiated testing and counselling (PITC), PMTCT, pediatric HIV care, and treatment and support for PLWHAs.

Inclusion Criteria

The study recruited HIV-positive patients less than 18 years who were receiving anti-retroviral treatment in General Hospital Onitsha, at least for a minimum of 6 months.

Exclusion Criteria

The study excluded HIV-positive patients receiving treatment in General Hospital Onitsha who refused to give in their consent for the study. The study also excluded HIV-positive patients who are absent at the time of study, those who are below the age of 18, and those who picked up ARVs only once at the pharmacy.

Sampling

The researcher made use of only three hundred and ten HIV-infected patients receiving anti-retroviral care in General Hospital Onitsha. The respondents will be interviewed in order to gather information for the progress of the study.

Sample Size determination

The sample size was determined using the Yamene formula (1967) for sample size determination.

n = N $1+Ne^2$

Where;

n is the desired sample size N is the population size (953) e is margin of error (0.05)

$$n = \frac{953}{1 + 953(0.05)^2}$$

$$n = \frac{953}{1 + 953 \cdot 0.0025}$$

Therefore, n = 281.74

Furthermore, to account for Non Response Rate, the sample size was increased by $10\% = 0.10 = 281.74 \times 0.10 = 28.1$

n =281.7+28.17 =309.9

Approximately =310

Sampling Techniques

A non-probability-based convenience sampling technique was employed for the study on the prevalence of adverse drug effects of anti-retroviral drugs on HIV-1 and HIV-2 patients who are receiving anti-retroviral treatment in General Hospital Onitsha.

Data Collection

A self-administered structured questionnaire was used for the study on the prevalence of adverse drug effects of anti-retroviral drugs on HIV-positive patients who are receiving anti-retroviral treatment in General Hospital Onitsha. Data was obtained using a self-administered, semi-structured questionnaire. This was done with the aid of two (2) field assistants who work in the ART department unit of the hospital to aid the researcher in the data collection process. Both the researcher and the research assistants were involved in retrieving the administered questionnaire for data analysis.

Validity and Reliability of the Research Instrument

The questionnaire as the instrument of data collection was developed by the researcher and submitted to the project supervisor for face validity and proper scrutiny as

well as two other lecturers in order to ensure that the questionnaire meets the objectives of study before the distribution of questionnaires for reliability testing.

The reliability of the data instrument was determined using the test retest method. The researcher gave copies of the questionnaire to some respondents outside the area of study by the researcher, thereby pre-testing the questionnaire twice before administering it to the respondents. This area shares similar characteristics with General Hospital Onitsha, which was used for this study. On reliability correlation testing using SPSS, the Cronbach alpha value of 0.76 was obtained. The closeness of this value to 1 indicates that the instrument of data collection is very reliable.

Method of Data Analysis

The data that was gathered from the questionnaire was analyzed using the statistical package for social sciences (SPSS) version 22 and Microsoft Excel. Descriptive statistics, which were expressed in frequency tables and percentages, were used to describe the characteristics in the study of the subjects. Inferential statistics were used with a confidence interval of 95% and a P-value of 0.05 for interpreting significance and correlation.

Ethics

A letter of introduction was obtained from the ethics committee, department of public health, Federal University of Technology Owerri (FUTO). The letter was handed over to the Head of Department, Anti-retroviral

Therapy (ART) unit, General Hospital Onitsha, in order to get his consent before carrying out the research in the unit. The purpose of the research was explained to each respondent and verbally informed consent was obtained from them before inclusion in the study. Also, the anonymity of the respondents was assured and ensured. The confidentiality of the information they gave had to be maintained.

Results

A total of 310 respondents were included in the final analysis. 310 questionnaires were carefully distributed and collected by the researcher for the study. The questionnaires were filled properly and cross-checked for accuracy. The flow diagram below (**Figure 1**) summarizes the distribution of patients according to their antiretroviral treatment regimen. This study final analysis includes only HIV-positive patients above the age of 18 who are receiving antiretroviral treatment in General Hospital Onitsha.

The flow diagram (**Figure 1**) summarizes the distribution of respondents according to their antiretroviral treatment regimen. As shown in the figure above, 66.5% (n=206) of the total population use combination of two nucleoside reverse transcriptase inhibitors (NRTI) and an integrase inhibitor (II); 29.6% (n=92) use combination of two NRTI and a non-nucleoside reverse transcriptase inhibitor (NNRTI); and the remaining 3.9% (n=12) use the combination of two NRTI and a protease inhibitor (PI).



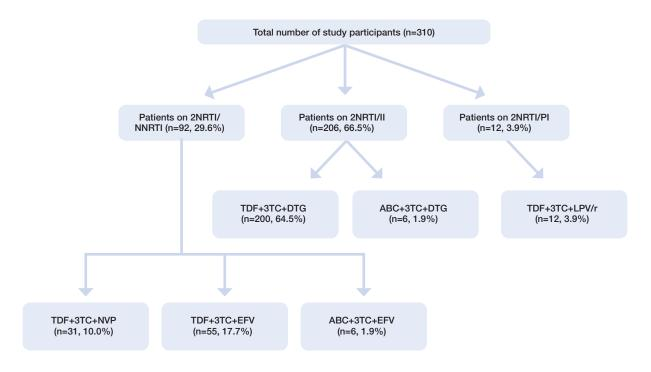


Table I: Socio-demographic Characteristics of Study Participants. (N=310).

Variables	Subgroup	Frequency (N=310)	Percentage (100%)
Age	18-28	59	19.0
	29-38	71	22.9
	39-48	115	37.1
	49-58	35	11.3
	58 and above	30	9.7
Gender	Male	106	34.2
	Female	204	65.8
Marital status	Single	66	21.3
	Married	161	51.9
	Divorced/Separated	31	10.0
	Widowed	52	16.8
Ethnicity	Igbo	248	80
	Hausa	37	11.9
	Yoruba	17	5.5
	Others	8	2.6
Educational level	Primary	44	14.2
	Secondary	75	24.2
	Tertiary	104	33.5
	Uneducated	87	28.1
Occupation	Trader	137	44.2
	Farmer	95	30.6
	Civil servant	33	10.6
	Student	21	6.8
	Others	7	2.3
	Unemployed	17	5.5

Source: Field data, 2021.

Table I above shows that a good number of the study participants were females (n=204, 65.8%) and adults in the age bracket of 39-48 years. Many of the participants (n=104, 33.5%) have attained tertiary education, 87 (28.1%) are uneducated, 75 (24.2%) are recorded to have achieved only secondary education and 44(14.2%) attained only primary education. Regarding marital status, married people are highest accounting for 51.9% of the total population, seconded by the singles (n=66, 21.3%), then the widowed (n=52, 16.8%) and the divorced/separated (n=31, 10%). Considering ethnicity, Igbos are

leading amounting to 80% of the population, followed by the Hausas (11.9%), then the Yorubas (5.5%) and then few people from other tribes(2.6%). It is also shown in the table above that most of the study participants are traders with a percentage of 44.2, seconded by farmers with a percentage of 30.6, then comes civil servants, students, people of other occupations not mentioned and unemployed people with a percentage of 10.6, 6.8, 2.3, and 5.5 respectively.

Figure 2: A bar chart representing the age distribution of respondents.

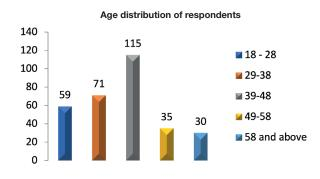


Figure 2 shows a diagrammatic representation of the age distribution of the respondents plotted against the frequency of respondents found to be within these age groups. As shown in the diagram, the leading age group is those within the ages of 39-48 years (n=115), while the least one is found to be those who are 58 years and above (n=30).

Table II indicates that 139(44.8%) to have been on treatment for the first 2 years, 57 are reported to fall within those receiving treatment for the past 2-6 years, 98 have been on treatment for about 7-10 years and the rest (n=16,5.2%) have been on treatment for over

Table II: Ascertaining Type, Frequency and Dosage of ARV in Use.

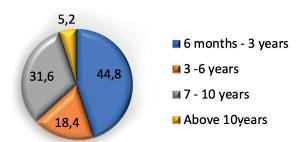
Characteristics	Sub-group	Frequency (n=310)	Percent (100%)
How long the patient has been on treatment	6 months-2 years	139	44.8
	2-6 years	57	18.4
	7-10years	98	31.6
	Above 10 years	16	5.2
The ARV combination in use	2NRTI/II	206	66.5
	2NRTI/NNRTI	92	29.6
	2NRTI/PI	12	3.9
The exact drug combination in use	TDF+3TC+DTG TDF+3TC+EFV TDF+3TC+LPV/r ABC+3TC+EFV TDF+3TC+NVP ABC+3TC+DTG	200 55 12 6 31 6	64.5 17.7 3.9 1.9 10.0 1.9
Prescribed dosage of the drug	1 tab/daily	288	92.9
	2 tabs/daily	22	7.1
Adherence to everyday use of drug	Yes	199	64.2
	No	35	11.3
	Sometimes	76	24.5
Adherence of everyday use of drug with respect to time and dosage	Yes	178	57.4
	No	46	14.8
	Sometimes	86	27.7

Source: Field data, 2021

10 years. It also shows that all that study participants make use of ARV drugs of which the common ones are TDF+3TC+DTG (66.5%), TDF+3TC+EFV (17.7%) and TDF+3TC+NVP (10.0%) while the least common ones areTDF+3TC+LPV/r (3.9%) and ABC+3TC+EFV and ABC+3TC+DTG with percentages of 1.9% each. Almost all the respondents (92.9%) report their prescription to be 1tab/day and the rest (7.1%) take theirs twice daily. 64.2% of the study participants adhere to everyday use of drug, 11.3% do not adhere while 24.5% adhere sometimes. 57.4% of the total population adhere to everyday use with respect to time and dosage, 14.8% do not and the remaining 27.7% sometimes adhere to everyday use of drugs with respect to time and dosage.

Figure 3: A pie chart representing how long a patient has been on treatment

Distribution of how long respondents have been on ART



The figure above (**Figure 3**) is a pie chart representing the how long respondents have been on treatment, hence the time treatment initiation. From the chart, it is seen that 44.8% of the total population are within the first three years of treatment, 18.4% reported to have been on treatment for about 3-6 years, 31.6% have been on treatment for about 7-10 years, and the remaining 5.2% have been on antiretroviral treatment for more than 10 years.

Table III: Ascertaining the incidence of ADRs resulting from ARV drugs.

Variables	Sub-groups	Frequency	Percent
Ever experienced any ADR	Yes	115	37.1
	No	195	62.9
What type of ADR experienced	Neuropathy	27	23.5
	Skin rash/itching	37	32.2
	Insomnia	10	8.7
	Dizziness	15	13.0
	Gastro-intestinal	26	22.6
Presence of severe condition as a result of ADR	Yes	26	22.6
	No	89	77.4

Source: Field data, 2021.

Table III shows that only 37.1% (n=115) adverse drug reaction of antiretroviral drugs of which 22.6% experience severe conditions as a result and 77.4% never had such experience. The adverse events experienced by the respondents include skin rash/itching, neuropathy, insomnia, dizziness and gastrointestinal symptoms with percentages of 32.2, 23.5, 22.6, 13.0 and 8.7 respectively.

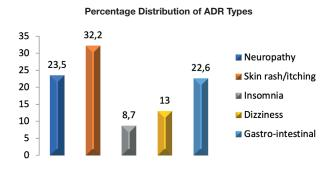
Table IV: Determining rate of occurrence and result on switching.

Variables	Sub-group	Frequency	Percent	
Rate of occurrence	Weekly	0	0	
	Monthly	21	18.3	
	Yearly	40	34.8	
	Rarely	54	46.9	
Ever had a change in regimen	Yes	73	63.5	
	No	42	36.5	
Result of ADRs after drug switching	Disappeared	29	39.7	
	Reduced/contained	44	60.3	

Source: Field data, 2021.

Table IV shows that of 115 patients that experience adverse events, 21 (18.3%) have them occur every month, 40 (34.8%) experience it yearly and 54 (46.9%) rarely have the experience. 63.5% of those that experience adverse events have had a change in regimen, of which 39.7% had the adverse events disappear after switching and 60.3% had their adverse events reduced or contained.

Figure 4: A bar chart showing percentage distribution of ADR types.



The above figure (**Figure 4**) is another bar chart representing the percentage distribution of the types of adverse drug reactions (ADRs) experienced by the respondents. As shown above, the most prevalent ADRs are skin rash, neuropathy and nausea/vomiting with percentages of 32.2, 23.5 and 22.6 respectively. The least occurring ones are dizziness and insomnia with percentages of 13.0 and 8.7 respectively.

Test of Hypothesis

Table V shows that age, gender, educational level, the time of treatment initiation and the patients' adherence to everyday use of drugs with respect to prescribed dosage and time all appear to have a correlation with the patients' experience of adverse effect with p value of 0.0001 each. Marital status is not significant in determining the experience of adverse drug reaction of antiretroviral drugs.

Table V: Association of participants' demographic factors and adherence to prescribed dosage and frequency of drug use.

Variables	Sub-group	Patients with ADR	Patients without ADR	Chi-square test value	Df	P value	Decision
Age	18 - 28 29 - 38 39 - 48 49 - 58 59 and above	3 20 48 14 30	36 51 67 21 0	80.393	4	.0001	Sig
Gender	Male Female	55 60	51 144	15.100	1	.0001	Sig
Educational Level	Primary Secondary Tertiary Uneducated	24 20 28 43	20 55 76 44	19.517	3	.0001	Sig
Marital Status	Single Married Divorced Windowed	28 58 9 20	38 103 22 32	1.788	3	.618	Not Sig.
How long patient has been on treatment	6 mths - 3yrs 3 - 6 years 7 - 10 years Above 10 years	75 27 12 1	64 30 86 15	51.972	3	.0001	Sig
Adherence to with respect to dosage and time	Yes No Sometimes	36 29 50	142 17 36	51.305	2	.0001	Sig

Source: Field data, 2021

Discussion

From the analysis, it is revealed that the majority of the respondents (80%) of the study are of Igbo origin. This is because the study was conducted in the Southern part of Nigeria as the hospital is located in Onitsha, Anambra State. Considering the socio-demographic characteristics of the respondents, with regards to gender and age, a good number of respondents (65.8%) are females, and most respondents are within the age range of 29-48 years old. This is in accordance with the findings of²¹, that the majority of these patients are females and young adults in the age bracket of 25-45 years old. This gender difference, though not statistically significant, is found in much other related research carried out in African countries. It is also consistent with other studies conducted in Nigeria that show a feminization of the HIV epidemic^{22,23,21}. Findings from the study show that 44.8% of the respondents are within their first three years of treatment, 18.4% reported to have been on treatment for about 3-6 years, 31.6% have been on treatment for about 7-10 years, and the remaining 5.2% have been on antiretroviral treatment for more than 10 years. A good percentage of the respondents (66.5%) use a combination of two nucleoside reverse transcriptase inhibitors (NRTI) and an integrase inhibitor (II). Following suit is the group using the 2NRTI/NNRTI combination. People who make use of the ABC+3TC+EFV and ABC+3TC+DTG are 6 and 6, respectively, which is a minority representative of the study participants. This is because the patients who use these drugs are ones with special cases, for instance, patients with kidney and liver diseases and children (which we didn't use for this study).

Almost all the respondents (n = 200, 64.5%) make use of TDF + 3TC + DTG. This is because it is the first line regimen and it is suitable for virtually every adult, including pregnant and lactating mothers, and also for adolescents. Meanwhile, TDF + 3TC + LPV is taken by a small number of people (n = 12,3.9%) because it is a second-line regimen.

Considering the frequency and dosage, it is denoted here that the majority of the study participants (n = 199, 64.2%) adhere to everyday use of their drugs, of which 89.4% adhere to everyday use of the drugs with respect to the time and required dosage. 11% of the study participants do not adhere at all, and 24.5% do not adhere all the time as their answers to questions are sometimes. This argues the study conducted by²⁴ that says this presents less than optimal adherence among HIV-positive patients. Almost all respondents (n = 288,92.9%) are taking one tablet per day, while the remainder (n = 22,7.1%) are taking two tablets per day because they are on second-line therapy TDF + 3TC+LPV and abacavirbased regimens. From the findings, 115 participants out of the 310 used for the study were reported to have experienced or be experiencing adverse drug reactions as a result of the use of ARV drugs²³. This represents 37.1% of the total population and is in accordance with²³. Of the people that have experienced ADRs, 26 (22.6%) have experienced a chronic condition as a result of the ADRs, while 89 (77.6%) haven't had such experience. The prevalent ADRs are skin rash/itching, neuropathy and gastro-intestinal symptoms (which include vomiting, nausea, abdominal pain and diarrhea) with percentages of 32.2%, 23.5% and 22.6%, respectively, which is the same as reported by other Nigerian studies^{3,22,21}. In comparison to²³, the study found a lower incidence of antiretroviral drug adverse drug reactions. Adverse events are reported to be most prevalent among people who are in the early years of treatment initiation, and this supports the study³ that found ADRs are more likely to occur within the first 6 months of treatment. The study shows that the 54 respondents(46.9%) out of 115 that were reported to have had an experience of ADR rarely have the occurrence, 40 (34.8%) experience it yearly and 21 (18.3%) experience it monthly. Also, 63.5% of those reported to be with ADR have had a change in regimen, of which 39.7% (n = 29) reported that the ADR had disappeared and 60.3% (n = 44) reported ADRs to be reduced or contained. This is because most respondents are still adjusting to the treatment while few are allergic to a combination of the regimen.

Conclusion

Adverse drug reactions to antiretroviral treatment were common in this study and were reported to occur mostly within the early years of treatment initiation. The most prevalent ADRs were skin rash/itching (n = 37, 32.2%), neuropathy (n = 27, 23.5%) and gastro-intestinal symptoms (n = 26, 22.6%). Other rarely occurring but serious cases of ADR include insomnia (n = 10,8.7%) and dizziness (n = 15,13%), which were also observed. Adverse Drug Reactions are significantly predicted by the time of therapy initiation as people within the early years of initiation were reported to experience ADRs more than others, with a percentage of 65.2%. This study emphasizes the need to monitor at-risk and vulnerable or low-immune patients to know when they have developed an event as a result of treatment.

Recommendations

As a result of this study, an intensive and close follow-up of patients, especially in the early years of treatment initiation, is highly recommended for early detection of ADR and quick management. These ADRs should be properly documented in order to provide accurate data for further studies or research. Patients who are not able to respond effectively to first-line therapies should be identified and placed on effective second-line therapies. Valuable information on patients' responsiveness to treatment should be made available to physicians incharge and concerned NGOs like USAID when there is a need to modify HAART regimens. Further study using larger and more complete data is also recommended.

Limitations of the Study

With regards to the study, there is a tendency that nonclinical ADRs were overlooked. There is a possibility of under-reporting of ADRs by patients and caregivers. The researcher was not able to relate the factors that caused the ADRs, which would have played an important role in the interpretation of the result.

Ethics Approval and consent to Participate

Not Applicable.

Consent to Publish

Not applicable.

Availability of Data and Materials

The Data set from the study are available to the corresponding author upon request.

Competing Interests

Authors have declared that they have no competing interests.

Funding

No funds were received for this study.

Acknowledgements

Not Applicable.

Prevalence of adverse drug effects of anti-retroviral drugs on hiv-positive patients receiving anti-retroviral treatment in General Hospital Onitsha, Anambra, Nigeria

References

- 1. World Health Organization. HIV Drug Resistance surveillance guideline-2015 Update. www.who.int
- 2. WHO. Assuring safety of preventive chemotherapy interventions for neglected tropical diseases. practical advice for national program managers on the prevention, detection and management of serious adverse effects 2010. Available at: http://whqlibdoc.who.int/publications/2011/9789241502191_eng.pdf
- 3. Eluwa Gl, Badru T. Akpoigbe KJ. Adverse drug reactions to antiretroviraltherapy (ARVs): incidence, type and risk factors in Nigeria. BMC Clinical Pharmacology 2012 12:7. doi:10.1186/1472-6904-12-7
- 4. Hawkins T. Understanding and managing the adverse effects of antiretroviral therapy. Antiretroviral Resource 2010. 85: 201-9.
- 5. Joint United Nations Program on HIV/AIDS. Global report: UNAIDS reports on the global AIDS Epidemic 2013. Geneva: Switzerland
- 6. UNAIDS, Global report: UNAIDS report on the global AIDS epidemic UNAIDS Geneva: 2010.
- 7. Tatiparthi R, Mamo Y. Prevalence of ADRs and associated factors of antiretroviral treatment on HIV positive adults at Jush. Indian Journal of Pharmacological Practice 2014;7(4):8-15
- 8. Federal Ministry of Health, Nigeria. National guidelines for HIV/AIDS treatment and care in adolescents and adults 2010.
- 9. Takaki I, Quirelli L, Cuman R. Adverse drug reaction in HIV infected people treated with HAART in Maringa, Southern Brazil. Tropical Journal of Pharmaceutical Research 2017; 16(4):939-45. http://www.tjpr.org
- 10. Lartey M, Asante-Quashie A, Essex A, Kenu E, Gang V, Neequaye A. Adverse drug reaction to anti-retroviral therapy during the early ART period at Tertiary Hospital in Ghana. Pan African Medicine Journal 2014; 18:25. Doi:10.11604/pamj.2014.18.25.3886
- 11. Gelaw Y, Adugna B, Tsegave A, Melaku T, Kefale B. Coping strategies for Adverse Effects of Antiretroviral Therapy among Adult HIV patients attending University of Gondar Hospital, Gondar, Northwest Ethiopia: a cross-sectional study. AIDS Research and Treatment 2018;18(7):91-8
- 12. Rajesh R, Vidyasagar S, Nandakumar K. Highly active anti-retroviral therapy induced adverse drug reactions in Indian human immunodeficiency virus positive patients. Pharmacy Practice 2011;9(1):48-55.
- 13. Parchure R, Kulkami V, Darak T. Growth pattern of HIV infected Indian children in response to ART: a clinic based cohort study. Indian Journal of pediatricians 2015; 82(6):519-24

- 14. WHO. Using early warning indicators to prevent HIV Drug resistance 2010. www.who.int
- 15. Ermias A, Gurmesa G, Mesfin M, Mengistu A. Adverse drug reaction monitoring in Ethiopia: Analysis of case reports, 2002-2007. Ethiopian Journal of Health Development 2011;25(2):168-73
- 16. Dube M, Summers R, Tint K-S, Mayayise G. A pharmacovigilance study of adults on highly active anti-retroviral therapy, South Africa: 2007-2011. Pan African Medical Journal 2012;11:39.
- 17. Srikanth A, Babu S, Yadav H, Jain SK. Incidence of Adverse Drug Reactions in human immunodeficiency virus positive patients using high active anti-retroviral therapy. Journal of advanced pharmacological technology resource 2012; 3:62-67.
- 18. Ruud KW, Srinivas SC, Toverud EL. Addressing gaps in pharmacovigilance practices in the antiretroviral therapy program in the Eastern Cape Province, South Africa. Res Social Adm Pharm. 2010 Dec;6(4):345-53. doi: 10.1016/j.sapharm.2009.11.006.
- 19. Kyeyune R, Saathoff E, Ezeamama AE, Löscher T, Fawzi W, Guwatudde D. Prevalence and correlates of cytopenias in HIV-infected adults initiating highly active antiretroviral therapy in Uganda. BMC Infect Diseases 2014; 10;14:496. doi: 10.1186/1471-2334-14-496.
- 20. Sweileh WM. Global research output on HIV/AIDS-related medication adherence from 1980 to 2017. BMC Health Serv Res. 2018 Oct 10;18(1):765. doi: 10.1186/s12913-018-3568-x.
- 21. Abah IO. Adverse Drug Reaction to Antiretroviral Drugs: Effect on Virologic failure in a Nigerian Cohort of HIV-infected Adults on First Line Antiretroviral Therapy. Journal of International Association of Providers of AIDS care 2017; 2325957414589192.
- 22. Agu KA, Oparah AC. Adverse Drug Reactions to Antiretroviral Therapy: Results on spontaneous reporting system in Nigeria. Perspectives in Clinical Research 2014;4(2): 117-24
- 23. Masenyetse L, Manda S, Mwambi H. An assessment of adverse drug reactions among HIV positive patients receiving antiretroviral treatment in South Africa. AIDS research therapy 2015; 12(6):1-8
- 24. Ndashimye E, Arts EJ. The urgent need for more potent antiretroviral therapy in low-income countries to achieve UNAIDS 90-90-90 and complete eradication of AIDS by 2030. Infect Dis Poverty. 2019 Aug 2;8(1):63. doi: 10.1186/s40249-019-0573-1.